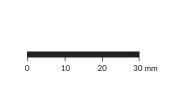


### How to Determine Your Ring Size

You've Found the Perfect Ring... Now Find the Perfect Size! Follow Our Simple Guide to Get the Best Fit.

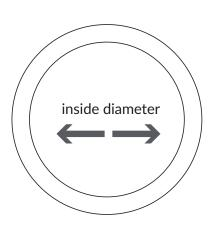


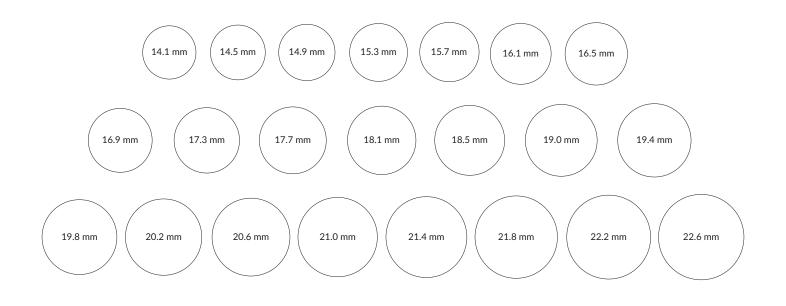


- 1. **Ring measurements are very precise.** Carefully follow these instructions to obtain an accurate measurements.
- 2. **Prior to printing,** ensure that Page Scaling is set to "None" on your print dialog box. (To open the print dialog box, press CTRL+P)
- 3. Measure the bar on the left. It must be exactly 30 mm long.

#### Measure Current Ring

- 1. Select a ring that properly fits the intended finger. (Engagement and wedding rings are traditionally worm on the ring finger on the left hand in the United States).
- 2. Place the ring over the circles below, matching the inside edge of the ring to the circle nearest in size. The measurement refers to the inside **diameter** of the ring.
- 3. If the ring falls between two sizes, order the larger size.







# International Ring Size Chart

Circumference (mm)	Diameter (mm)	Europe	UK & Australia	United States & Canada	China	Singapore & Japan	Hong Kong	Switzerland
44.2	14.1	44	F½	3	6	4	6	4
44.8	14.3	45	G			5		5¼
45.5	14.5		G½	3½	7		7.5	
46.1	14.7	46	Н			6		6½
46.8	14.9	47	H½	4	8	7	9	
47.4	15.1		1		9			7¾
48.0	15.3	48	1½	4½		8	10	
48.7	15.5		J					9
49.3	15.7	49	J½	5	10	9	11	
50.0	15.9	50	K					10
50.6	16.1		K½	5½	11	10	12	
51.2	16.3	51	L					11¾
51.9	16.5	52	L½	6	12	11	13	12¾
52.5	16.7		М		13	12		
53.1	16.9	53	M½	6½		13	14.5	14
53.8	17.1		N		14			
54.4	17.3	54	N½	7		14	16	15¼
55.1	17.5	55	0		15			
55.7	17.7		O½	7½		15	17	16½
56.3	17.9	56	Р		16			
57.0	18.1	57	P½	8	17	16		17¾
57.2	18.2						18	
57.6	18.3	58	Q					19
58.3	18.5	59	Q½	8½	18	17	19	
58.9	18.8		R					
59.5	19.0	60	R½	9	19	18	20.5	201/4
60.2	19.2	61	S		20			
60.8	19.4		S½	9½		19	22	21½
61.4	19.6	62	Т		21			
62.1	19.8		T½	10		20	23	
62.7	20.0	63	U		22	21		22¾
63.4	20.2	64	U½	10½		22	24	
64.0	20.4		V		23			
64.6	20.6	65	V½	11		23	25	25
65.3	20.8	66	W		24			
65.9	21.0		W½	11½	25	24	26	
66.6	21.2	67	Χ					27½
67.2	21.4		X½	12	26	25	27.75	
67.8	21.6	68	Υ					28¾
68.5	21.8	69	Z	12½		26		
69.1	22.0	70	Z½					
69.7	22.2			13		27	30	
70.4	22.4		Z+1					
71.0	22.6		Z + 2	13½				



## Tips for Measuring Ring Size

#### Measuring Your Finger

Your ring should fit your finger comfortably; snug enough so that it will not fall off, but loose enough to slide over your knuckle.

Finger size changes depending on the time of day and the weather. For best results measure your finger size:

- 1. At the end of the day and when your fingers are warm (Fingers are smaller in the early morning and when cold.)
- 2. Measure finger size 3 to 4 times to eliminate an erroneous reading.
- 3. Avoid using string or paper to measure ring size as these materials can stretch or twist, yielding an inaccurate measurement.

	US RING SIZES		
GENDER	MOST COMMON SIZES	AVERAGE SIZE	
Women	5 through 8	7	
Men	8 through 12	10	

### Tips for Buying the Ring as a Surprise

Ask your significant other's friends or mother if they know her finger size. Borrow one of your significant other's rings (from the correct finger) and use the ring measurements above to determine its size.